
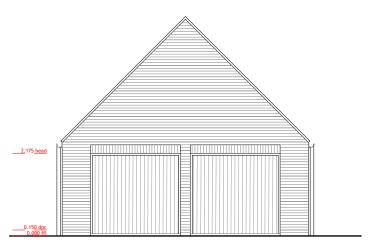

Do not scale from this drawing. Only figured dimensions are to be taken from this drawing. The contractor must verify all dimensions on site before commencing any work or shop drawings. The contractor must report any discrepancies to POD NEWCASTLE ITD before commencing work. If this drawing exceeds the quantities taken in any way, POD NEWCASTLE ITD is to be informed before the work is initiated. Ordinance Survey information is used on POD NEWCASTLE LTD drawings. POD NEWCASTLE ITD drawings. POD NEWCASTLE ITD is not responsible for the accuracy of dimensions relating to any Ordinance Survey data, or beyond the boundary of the inserted (popsyaphic survey data. Work within The Construction (Design and Management) Regulations 2015 is not to start until a Health and Safety Plan has been produced. OPPRIGHT of POD NEWCASTLE LTD. This drawing is Copyright and must not be reproduced in any format or media without written/ verbal consent of POD NEWCASTLE LTD.



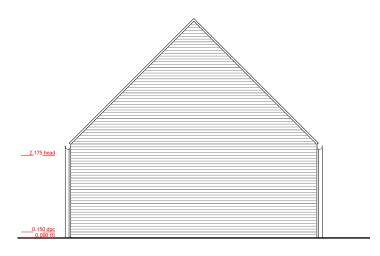
Detached Garage 1:100



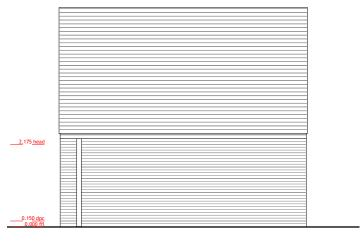
Detached Garage 1:100 Front Elevation



Detached Garage 1:100 Roof Plan



Detached Garage 1:100 Front Elevation



Detached Garage 1:100 Side Elevation



TOFFEE FACTORY | NEWCASTLE-UPON-TYNE | NE1 20F | 0191 495 7700 | INFOSPODNEWCASTLE.CO.UK PROJECT:

Wynyard Self Build

Double garage as Proposed

| D.Port | | | Planning | |
|------------------|-------------|-------|------------|-----------|
| 1:100 | SHEET SIZE: | 04:21 | LC DWN BY: | CVB |
| 1456-POR P-30.03 | | | | REVISION: |

Materials

Primary Facade - Brick Windows - Grey contemporary Heads and cills - brick Roof - Slate Julliet balcony balustrade - Glass Connecting central element - metal cladding and glazing